

Michael Schneider / Germany

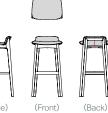
Outline

A comfortable high stool, easy to stand up and sit down, versatile for restaurants, office meeting rooms, home, etc. It is designed by the German designer we' ve worked with for many years. He aimed to ease strain on the body by allowing people to change sitting posture freely. The long stool legs made of Hokkaido ash gives an intellectual air.

Wood coating	Fabric and leather	Make-it-lower
Japanese Ash NF/WNF/MBR/DBR/GY/DGY/BL	F3 Sultan F5 Avance Camila CL1 MR L2 RK L4 GR	High Stool: up to 150 mm in 10 mm increments
Leather stitching Stitch —		

Leather stitching is applied to the following:

High Stool
 High Stool H
 [The drawing for High Stool]



(Top)



① Japanese Ash GY Jan GY/F2



② Optional Footstep



Item List						*The figures in the angle brackets express the height of H typ									
			F1		F2		F3		F4		F5		L3		
High Stool w: 440 (445) High Stool H d: 480 (485) [Image ①:H] h: 780 (880) sh: 685 (785) wt: 6.0	d: 480 〈485〉	Japanese Ash													
	sh: 685 〈785〉	*Two different types of fabric / leather are selectable (the higher price is applied). Limit in fabric / leather Leather stitching													
Optional Footstep	*Hairline finished stainless steel	Limitimaph	, r leatile	51 LC		SUILGI III	ig 1								

Wood coating

Wood and wood coating available to each model

Fabric and leathe

Check the applicability of fabric and leather to each model.

Make-it-lower

Items that can be lowered by cutting legs

Covering seat

Items with a Covering seat seat

Leather stitching

Items with leather stitching when upholstered with leather

QR code



The QR code at the top right of each page enables you to access our web page where you can see more images of our products.

Grain

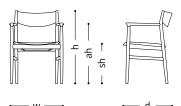
Random match

Wood planks or veneer sheets are joined at random, of which expressive surface patterns require craftspeople for high skills and an eye for beauty.

Book match

Two pieces of wood planks or veneer sheets with similar surface patterns are arranged side by side to look like a book opened, which makes surface patterns look more dynamic by grains running symmetrically.

Size description for chairs and tables



w width

d depth

h height

sh seat height ah arm height

wt weight (kg)

w width

d depth

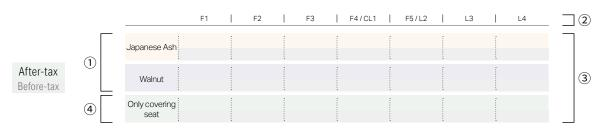
h height t thickness $h1\,.....$ height from the floor to the $\,$ bottom of the top board

 $\ensuremath{\text{h2}}$ height from the floor to the cross pieces of the top board

wbl width between legs

dia diameter

Price description for chairs



- ① Wood *1
- ② Fabric*2 / Leather grade*3
- 3 Price by grade
- ④ Price of a Covering seat seat

- *1 Please see P.198 ~ 200
- *2 Please see P.201 \sim 203
- *3 Please see P.204 \sim 205
- 20 25 30 35 40 45 50 The figures in the boxes represent sales periods more than 20 years.
- The seat fabric and leather price is classified in seven grades.
- Delivery and installation are separately charged.
- * Please contact for more details.

^{*}Size description by 5 mm

^{*}Please note that there may be some measurement errors in size of chairs and sofas by the thickness of upholstery.