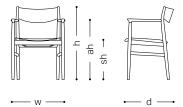
# CondeHouse Collection 2024 Item List

# Description for the Item List

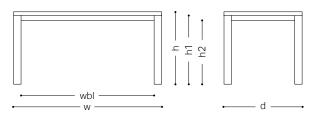
Wood coating	Wood and wood coating available to each model
Fabric and leather	Check the applicability of fabric and leather to each model.
Make-it-lower	Items that can be lowered by cutting legs
Covering seat	Items with a Covering seat seat
Leather stitching	Items with leather stitching when upholstered with leather
Designer	The name of a designer

#### Size description for chairs



- w ..... width
- d ...... depth
- h ...... height
- sh ..... seat height
- ah ..... arm height wt ..... weight (kg)

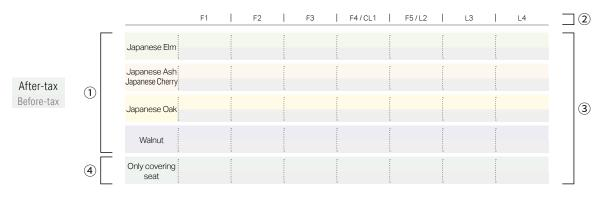
## Size description for tables



- w ..... width
- d ..... depth
- h ..... height
- t ..... thickness
- h1 ...... height from the floor to the bottom of the top board
- h2 ...... height from the floor to the cross pieces of the top board
- wbl ..... width between legs
- dia ..... diameter

<sup>\*</sup>Size description by 5 mm

<sup>\*</sup>Please note that there may be some measurement errors in size of chairs and sofas by the thickness of upholstery.



- ① Wood \*1
- ② Fabric\*2 / Leather grade\*3
- 3 Price by grade
- Price of a Covering seat seat

- \*1 Please see p. 266 to 268
- \*2 Please see p. 269 to 271
- \*3 Please see p. 272 to 273

#### QR code



The QR code at the top right of each page enables you to access our web page where you can see more images of our products.

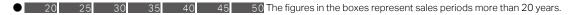
#### Grain

#### Random match

Wood planks or veneer sheets are joined at random, of which expressive surface patterns require craftspeople for high skills and an eye for beauty.

#### Book match

Two pieces of wood planks or veneer sheets with similar surface patterns are arranged side by side to look like a book opened, which makes surface patterns look more dynamic by grains running symmetrically.



- The seat fabric and leather price is classified in seven grades.
- Delivery and installation are separately charged.
- \* Please contact for more details.

























LUX



# Wood coating

Japanese Oak NF/WNF/MBR/DBR/GY/DGY/BL Walnut CW/DBR

# Make-it-lower

Chair: 10mm | 20mm | 30mm | 40mm

Table: 10mm | 20mm | 30mm

# Designer

Naoto Fukasawa Japan



① Japanese Oak NF Tonica DGY/F4



② Japanese Oak BL



3 Walnut CW Tonica LGY/F4



		F1	1	F2	F3   F4	CL1   F5	/L2   L	.3   L	4
Armchair (Upholstered Seat) Armchair H (Upholstered Seat) [Image ①: H]	w: 585 d: 535 h: 770 <790> sh: 435 <455> ah: 640 <660> wt: 6.0	Japanese Oak							
		Walnut							
Armchair (Wooden Seat) Armchair H (Wooden Seat)	w: 585 d: 530 h: 770 (790)	*Solid wood seat					Japane	ese Oak	
[lmage ② : H]	sh: 420 〈440〉 ah: 640 〈660〉 wt: 7.0						Wa	Inut	
Side Chair (Upholstered Seat) Side Chair H (Upholstered Sea [Image ③:H]	w: 570 d: 535 •) h: 770 <790> sh: 435 <455> wt: 5.5	Japanese Oak							
		Walnut							
Side Chair (Wooden Seat) Side Chair H (Wooden Seat)	w: 570 d: 530 h: 770 <790> sh: 420 <440> wt: 6.5	*Solid wood seat					Japane	ese Oak	
[Image ④ : H ]							Wa	Inut	

#### Armchair • Side Chair

This is the fruit of the designer's desires and our craftsmanship responding to them. Every important point of the main frame is shaped edgy; the beams between the legs are very slightly tapered; the shape of the wooden seat is curved out based on 3D data. These small tricks make the chair look sharp from any angle. The chair looks so normal and beautiful.

#### Table

The shape of this table is not round but not exactly square. The best part is the finish of the top board edge. The edge is not vertical but reverse-slanted to the back side. The slant angle is not constant but finely adjusted so that the thickness of the top board is thin and constant viewed from any angle. The legs can be positioned in two ways to match the number of chairs to be set (for ones more than 2100 mm in width).



#### Table leg positions

The table leg positions are changeable (inside or outside) in case of length 240 / 210.





Table 240 × 100 Table 240 × 100 H [Image ③:H]	w: 2400 d: 1000 h: 710 <740> h1: 670 <700> wbl: 1440 (outside 2085)	Japanese Oak Walnut
Table 210 × 95 Table 210 × 95 H [mage @:H]	w: 2100 d: 950 h: 710 <740> h1: 670 <700> wbl: 1440 (outside 1785)	Japanese Oak Walnut
Table 180 × 95 Table 180 × 95 H	w: 1800 d: 950 h: 710 〈740〉 h1: 670 〈700〉 wbl: 1485	Japanese Oak Walnut
Table 160 × 95 Table 160 × 95 H	w: 1600 d: 950 h: 710 ⟨740⟩ h1: 670 ⟨700⟩ wbl: 1285	Japanese Oak Walnut







#### Wood coating

Japanese Oak NF/WNF/MBR/DBR/GY/DGY/BL Walnut CW/DBR

#### Fabric and leather

Fabric / leather available for 2 Seater, Easy Chair (Upholstered Back)

F3 Ultrasuede

F4 Tonica

L3 MG, EN, KP, BQ

#### Make-it-lower

Easy Chair, Stool: 10mm 20mm 30mm 40mm

#### Leather stitching

Leather stitching is applied to the following:

## • 2 Seater



Stitch



# Designer

Naoto Fukasawa Japan

# Easy Chair

The designer pursued the best angle between the backrest and seat of a chair for people to lounge in. Some parts of the outline are designed to be edgy, but the surface is finished so smoothly to make people relax. There are two types of backrests: wooden or upholstered.

## ● Side Table • Round Table

The round side table has two types of top boards: wood and marble. The legs are tapered to both ends, and the arc of the leg base was precisely calculated out, so that the leg base doesn't make a shadow on the floor.



# • 2 Seater

The easy chair is stretched to a two-seater bench of 1450 mm in width

# Stool

Simple but elaborately designed. The height of the beams between the legs are made uniform to those of the easy chair for a perfect balance between them.



① Japanese Oak BL Tonica LGY/F4



4 Japanese Oak WNF Tonica LGY/F4



② Japanese Oak WNF Tonica LGY/F4



3 Japanese Oak BL Tonica LGY/F4

		I	F1	F2	F3	F4   F5	/L2	L3	L4
2 Seater [Image ① ]	w: 1450 d: 670 h: 730 sh: 395	Japanese Oak							
ah: 575		Walnut							
Easy Chair (Upholstered Back)	w: 705 d: 655 h: 730 sh: 385 ah: 575	Japanese Oak							
[Image ②]    Limit in fabric / leather	an. 373	Walnut							
			F1	F2	F3   F4	/CL1   F5	/L2	L3	L4
Easy Chair (Wooden Back)	w: 705 d: 650 h: 730 sh: 385 ah: 575	Japanese Oak							
		Walnut							
Stool [Image 4 ]	w: 590 d: 410								
[Image ④]	h: 380 sh: 375	Japanese Oak							









6 Japanese Oak WNF



7 Japanese Oak WNF



# Bianco carrara marble

Bianco carrara marble used for the side table top is unique in color and pattern, and may inherently have pin holes and fine cracks on its surface. Please don't leave it wet. Marble surface, regardless of water repellent, contains moisture in its pin holes and fine cracks and becomes likely to be peeled off.



Round Side Table 45	dia: 450 h: 500	*Solid wood top	Japanese Oak Walnut
Round Side Table 45 (Marble) [Image ® ]	dia: 450 h: 500	*Marble stone top	Japanese Oak Walnut
Round Table 58 [Image ⑦ ]	dia: 580 h: 480	*Solid wood top	Japanese Oak Walnut
Round Table 58 (Marble) [Image ® ]	dia: 580 h: 480	*Marble stone top	Japanese Oak Walnut